## FormLet for FireFox Broswer. 2/4/2018

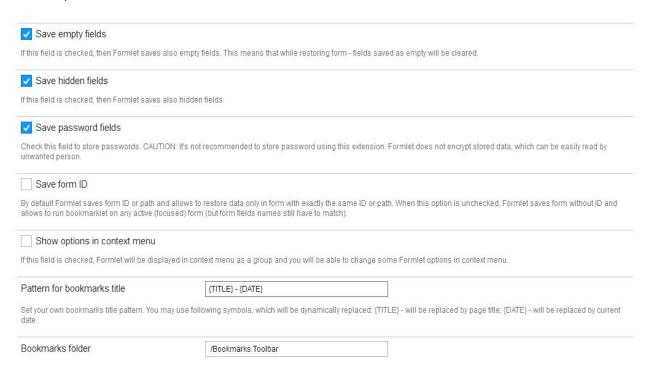
FormLet appears to be the only reliable form saver add-on and only for FireFox. AutoFormer+ that worked in both Chrome and Firefox, has been discovered not to separate Outbound and Inbound HTML data of the same form name, recommend do not use.

In Firefox add this add-on is called



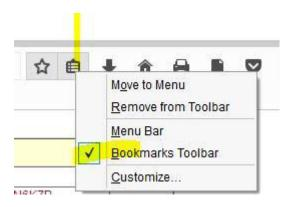
## FormLet:

Then in options, make ALL check boxes and fields look like below:

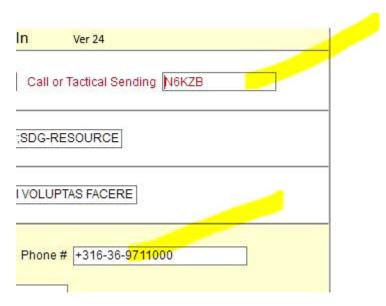


Now set Firefox up so you can use the toolbar at the top to see saved forms:

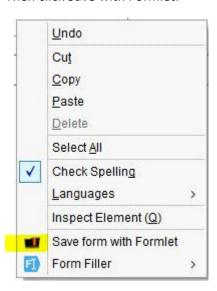
Click the history Icon, then select BOOKMARKS TOOLBAR



To save a form, right click inside ANY template field data box.



Then click Save with Formlet.



The saved form name and date, (more info if you hover over with mouse), will be on the top bar. Each time you save the same form, it will increment the form name, with the new date and time, (latest same form will always be on the far right):



You can save many forms, and when you open the same blank form back up, just click on any blank form field data box, then click the saved form name/date/time from top bar you wish to restore. The saved forms are history bookmarks that can also be seen via the "History" Icon.

You can delete previous saved forms if you wish to reduce the clutter.

Suggest learning how this the add-on works, use it a few times. I have tested this on Windows 7 and 10, 32/64 bit. It also keeps the bookmarks even if you close Express or shut the computer down.